TYPE A1P

TYPE A1



TYPE A2P

1-BEDROOM

41 sq m / (approx. 441 sq ft) INCLUSIVE OF 5 SQ M BALCONY & 2 SQ M AC LEDGE

#01-47*

BLK 5 #01-04 #01-07*

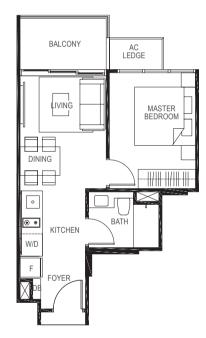
#01-44

- BLK 19
- (*) MIRROR IMAGE

41 sq m / (approx. 441 sq ft) INCLUSIVE OF 5 SQ M BALCONY & 2 SQ M AC LEDGE BLK 5 #02-04 #02-07* #03-07* #03-04 #04-04 #04-07* #05-07* #05-04 BLK 19 #02-44 #02-47*

HO	~	HV2 4/
#O	3-44	#03-47*
#O	4-44	#04-47*
#O	5-44	#05-47*
		(*) MIRROR IMA

1AGE (*) MIRROI

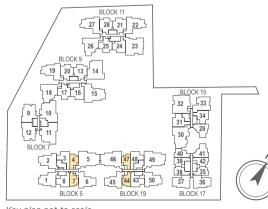




LEGEND: F - Fridge DB - Distribution Board WC - Water Closet W/D - Washer cum Dryer AC - Aircon Ledge

All plans are subjected to amendments as may be approved by the relevant authorities. Floor areas are approximate measurements and are subjected to final survey.

The balcony shall not be enclosed unless with the approved screen. For an illustration of the approved balcony screen, please refer to 'Annexure 1' of this brochure.



Key plan not to scale.

0 1 2 3 4

LEGEND: F - Fridge DB - Distribution Board WC - Water Closet W/D - Washer cum Dryer AC - Aircon Ledge

and are subjected to final survey. refer to 'Annexure 1' of this brochure.

TYPE A2

1-BEDROOM

43 sq m / (approx. 463 sq ft) INCLUSIVE OF 5 SQ M BALCONY & 2 SQ M AC LEDGE

BLK 17 #01-38 #01-39*

(*) MIRROR IMAGE

43 sq m / (approx. 463 sq ft) INCLUSIVE OF 5 SQ M BALCONY & 2 SQ M AC LEDGE BLK 17 #02-38 #02-39* #03-38 #03-39* #04-38 #04-39* #05-38 #05-39*

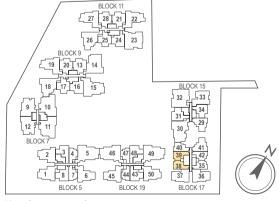
(*) MIRROR IMAGE

AC LEDGE BALCONY MASTER BEDROOM LIVING DINING 0 • KITCHEN W/D FOYER



All plans are subjected to amendments as may be approved by the relevant authorities. Floor areas are approximate measurements

The balcony shall not be enclosed unless with the approved screen. For an illustration of the approved balcony screen, please



TYPE A3P

TYPE A3

TYPE A4P

1-BEDROOM

41 sq m / (a	approx. 441	sq ft)	41
INCLUSIVE	OF 5 SQ M	BALCONY & 2 SQ M AC LEDGE	IN
BLK 17	#01-42	#01-35*	BL

(*) MIRROR IMAGE

1 sq m / (approx. 441 sq ft)		
NCLUSIVE	OF 5 SQ M	BALCONY & 2 SQ M AC LEDGE
BLK 17	#02-42	#02-35*
	#03-42	#03-35*
	#04-42	#04-35*
	#05-42	#05-35*

(*) MIRROR IMAGE

BLK 17 #01-40

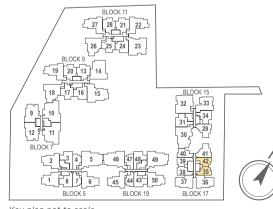


0 1 2 3 4 5m

LEGEND: F - Fridge DB - Distribution Board WC - Water Closet W/D - Washer cum Dryer AC - Aircon Ledge

All plans are subjected to amendments as may be approved by the relevant authorities. Floor areas are approximate measurements and are subjected to final survey.

The balcony shall not be enclosed unless with the approved screen. For an illustration of the approved balcony screen, please refer to 'Annexure 1' of this brochure.



Key plan not to scale.

0 1 2 3 4

LEGEND: F - Fridge DB - Distribution Board WC - Water Closet W/D - Washer cum Dryer AC - Aircon Ledge

and are subjected to final survey. refer to 'Annexure 1' of this brochure.

TYPE A4

1-BEDROOM

43 sq m / (approx. 463 sq ft) INCLUSIVE OF 5 SQ M BALCONY & 2 SQ M AC LEDGE

1-BEDROOM

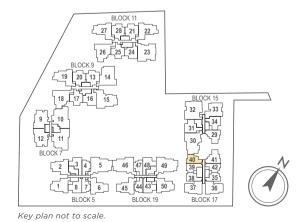
43 sq m / (approx. 463 sq ft) INCLUSIVE OF 5 SQ M BALCONY & 2 SQ M AC LEDGE BLK 17 #02-40

#03-40 #04-40 #05-40





All plans are subjected to amendments as may be approved by the relevant authorities. Floor areas are approximate measurements



TYPE B1P

TYPE B1

#05-43*

(*) MIRROR IMAGE

TYPE B2P

BLK 5

2-BEDROOM

59 sq m / (approx. 635 sq ft) INCLUSIVE OF 6 SQ M BALCONY & 3 SQ M AC LEDGE BLK 5 #01-08

- BLK 19 #01-43* (*) MIRROR IMAGE

	approx. 635 sq ft) SOF 6 SQ M BALCONY & 3 SQ M AC LEDGE
BLK 5	#02-08
	#03-08
	#04-08
	#05-08
BLK 19	#02-43*
	#03-43*
	#04-43*

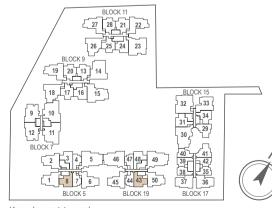


0 1 2 3 4 5m

LEGEND: F - Fridge DB - Distribution Board WC - Water Closet W/D - Washer cum Dryer AC - Aircon Ledge

All plans are subjected to amendments as may be approved by the relevant authorities. Floor areas are approximate measurements and are subjected to final survey.

The balcony shall not be enclosed unless with the approved screen. For an illustration of the approved balcony screen, please refer to 'Annexure 1' of this brochure.



Key plan not to scale.

0 1 2 3 4

LEGEND: F - Fridge DB - Distribution Board WC - Water Closet W/D - Washer cum Dryer AC - Aircon Ledge

and are subjected to final survey. refer to 'Annexure 1' of this brochure.

TYPE B2

2-BEDROOM

59 sq m / (approx. 635 sq ft) INCLUSIVE OF 6 SQ M BALCONY & 2 SQ M AC LEDGE BLK 19 #01-48

> #01-03* (*) MIRROR IMAGE

59 sq m / (approx. 635 sq ft) INCLUSIVE OF 6 SQ M BALCONY & 2 SQ M AC LEDGE BLK 19 #02-48 #03-48 #04-48 #05-48 BLK 5 #02-03* #03-03* #04-03* #05-03*

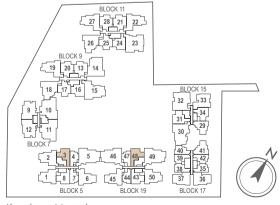
(*) MIRROR IMAGE

AC LEDGE BALCONY BEDROOM 2 IVINĢ MASTER BEDROOM KITCHEN . FOYER



All plans are subjected to amendments as may be approved by the relevant authorities. Floor areas are approximate measurements

The balcony shall not be enclosed unless with the approved screen. For an illustration of the approved balcony screen, please



TYPE B3P

TYPE B3

#04-41* #05-41* (*) MIRROR IMAGE

TYPE B4P

2-BEDROOM

2-BEDROOM

58 sq m / (approx. 624 sq ft)		58 sq m / (approx. 624 sq ft)	
INCLUSIV	E OF 6 SQ M BALCONY & 3 SQ M AC LEDGE	INCLUSIV	E OF 6 SQ M BALCONY & 3 SQ M AC LEDGE
BLK 15	#01-29	BLK 15	#02-29
BLK 17	#01-41*		#03-29
	(*) MIRROR IMAGE		#04-29
			#05-29
		BLK 17	#02-41*
			#03-41*

63 sq m / (approx. 678 sq ft) INCLUSIVE OF 6 SQ M BALCONY & 3 SQM AC LEDGE BLK 15 #01-31

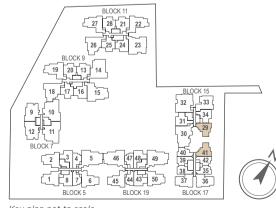


0 1 2 3 4 5m

LEGEND: F - Fridge DB - Distribution Board WC - Water Closet W/D - Washer cum Dryer AC - Aircon Ledge

All plans are subjected to amendments as may be approved by the relevant authorities. Floor areas are approximate measurements and are subjected to final survey.

The balcony shall not be enclosed unless with the approved screen. For an illustration of the approved balcony screen, please refer to 'Annexure 1' of this brochure.



Key plan not to scale.

LEGEND: F - Fridge DB - Distribution Board WC - Water Closet W/D - Washer cum Dryer AC - Aircon Ledge

and are subjected to final survey. refer to 'Annexure 1' of this brochure.

TYPE B4

2-B

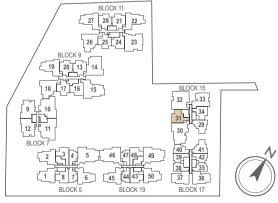
63 sq m / (approx. 678 sq ft) INCLUSIVE OF 6 SQ M BALCONY & 3 SQ M AC LEDGE BLK 15 #02-31 #03-31 #04-31 #05-31





All plans are subjected to amendments as may be approved by the relevant authorities. Floor areas are approximate measurements

The balcony shall not be enclosed unless with the approved screen. For an illustration of the approved balcony screen, please



TYPE B5P

TYPE B5

TYPE B6P

2-BEDROOM

58 sq m / (approx. 624 sq ft) INCLUSIVE OF 6 SQ M BALCONY & 3 SQ M AC LEDGE

BLK 15 #01-34

2-BEDROOM

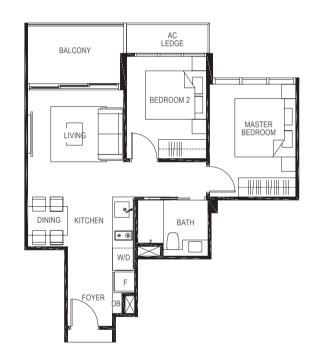
#04-34

#05-34

58 sq m / (approx. 624 sq ft) INCLUSIVE OF 6 SQ M BALCONY & 3 SQ M AC LEDGE BLK 15 #02-34 #03-34

Z-BEDRU	JOr
64 sq m / (appr
INCLUSIVE	OF 8
BLK 9	#01-

BLK 11

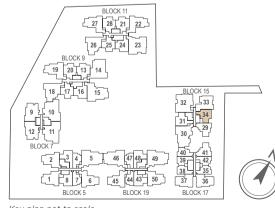




LEGEND: F - Fridge DB - Distribution Board WC - Water Closet W/D - Washer cum Dryer AC - Aircon Ledge

All plans are subjected to amendments as may be approved by the relevant authorities. Floor areas are approximate measurements and are subjected to final survey.

The balcony shall not be enclosed unless with the approved screen. For an illustration of the approved balcony screen, please refer to 'Annexure 1' of this brochure.



Key plan not to scale.

LEGEND:

and are subjected to final survey. refer to 'Annexure 1' of this brochure.

TYPE B6

2-BEDROOM + STUDY

orox. 689 sq ft)

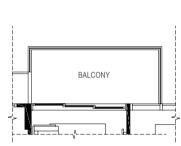
8 SQ M BALCONY & 3 SQ M AC LEDGE

- #01-20 #01-13*
- #01-21* #01-28
 - (*) MIRROR IMAGE

65 sq m / (approx. 700 sq ft)		
INCLUSIVE	OF 8 SQ M I	BALCONY & 3 SQ M AC LEDGE
BLK 9	#02-20	#02-13*
	#03-20	#01-13*
	#04-20	#01-13*
	#05-20	#01-13*

	#05-20	#01-13*
BLK 11	#02-28	#01-21*
	#03-28	#01-21*
	#04-28	#01-21*
	#05-28	#01-21*

(*) MIRROR IMAGE

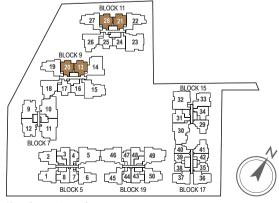






F - Fridge DB - Distribution Board WC - Water Closet W/D - Washer cum Dryer AC - Aircon Ledge

All plans are subjected to amendments as may be approved by the relevant authorities. Floor areas are approximate measurements



TYPE B7P

TYPE B7

#05-24

TYPE B8P

2-BEDROOM + STUDY

63 sq m / (approx. 678 sq ft)	
INCLUSIVE OF 6 SQ M BALCONY & 3 SQ M AC LEDG	Ε

BLK 9 #01-16

BLK 11 #01-24

63 sq m / (approx. 678 sq ft) INCLUSIVE OF 6 SQ M BALCONY & 3 SQ M AC LEDGE	
BLK 9	#02-16 #03-16 #04-16 #05-16
BLK 11	#02-24 #03-24 #04-24

61 sq m /	(approx
INCLUSIV	E OF 8
BLK 9	#01-1

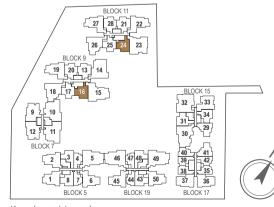


0 1 23 3 4 5m

LEGEND: F - Fridge DB - Distribution Board WC - Water Closet W/D - Washer cum Dryer AC - Aircon Ledge

All plans are subjected to amendments as may be approved by the relevant authorities. Floor areas are approximate measurements and are subjected to final survey.

The balcony shall not be enclosed unless with the approved screen. For an illustration of the approved balcony screen, please refer to 'Annexure 1' of this brochure.



Key plan not to scale.

LEGEND: F - Fridge DB - Distribution Board WC - Water Closet W/D - Washer cum Dryer AC - Aircon Ledge

and are subjected to final survey. refer to 'Annexure 1' of this brochure.

TYPE B8

2-BEDROOM

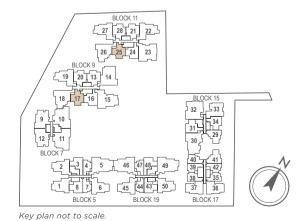
ox. 657 sq ft) 3 SQ M BALCONY & 3 SQ M AC LEDGE -17 BLK 11 #01-25

61 sq m / 657 sq ft	
INCLUSIVE	OF 7.5 SQ M BALCONY & 2.6 SQ M AC LEDGE
BLK 9	#02-17
	#03-17
	#04-17
	#05-17
BLK 11	#02-25
	#03-25
	#04-25
	#05-25





All plans are subjected to amendments as may be approved by the relevant authorities. Floor areas are approximate measurements



TYPE C1P

TYPE C1

TYPE C2P

3-BEDROOM PREMIUM

92 sq m / (approx. 9 INCLUSIVE OF 6 SQ	90 sq ft) M BALCONY & 4.0 SQ M AC LEDGE		/ (approx. 99 VE OF 6 SQ I	90 sq ft) M BALCONY & 4.0 SQ M AC LEDGE	98 sq m / INCLUSIV
BLK 9 #01-19		BLK 9	#02-19	BLK 9	
BLK 11 #01-27	#01-22*		#03-19		
	(*) MIRROR IMAGE		#04-19		BLK 11
			#05-19		
		BLK 11	#02-27	#02-22*	
			#03-27	#03-22*	
			#04-27	#04-22*	
			#05-27	#05-22*	
				(*) MIRROR IMAGE	

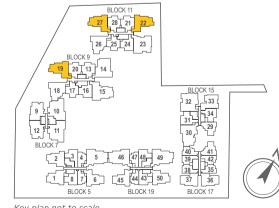


0 1 2 3 4 5m

LEGEND: F - Fridge DB - Distribution Board WC - Water Closet W/D - Washer cum Dryer AC - Aircon Ledge

All plans are subjected to amendments as may be approved by the relevant authorities. Floor areas are approximate measurements and are subjected to final survey.

The balcony shall not be enclosed unless with the approved screen. For an illustration of the approved balcony screen, please refer to 'Annexure 1' of this brochure.



Key plan not to scale.

0 1 2 3 4

LEGEND: F - Fridge DB - Distribution Board WC - Water Closet W/D - Washer cum Dryer AC - Aircon Ledge

5n

and are subjected to final survey. refer to 'Annexure 1' of this brochure.

TYPE C2

3-BEDROOM PREMIUM

98 sq m / (approx. 1055 sq ft) INCLUSIVE OF 7 SQ M BALCONY & 5 SQ M AC LEDGE #01-18

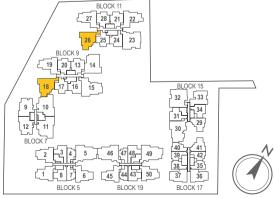
BLK 11 #01-26

98 sq m / (approx. 1055 sq ft) INCLUSIVE OF 7 SQ M BALCONY & 5 SQ M AC LEDGE BLK 9 #02-18 #03-18 #04-18 #05-18 BLK 11 #02-26 #03-26 #04-26 #05-26



All plans are subjected to amendments as may be approved by the relevant authorities. Floor areas are approximate measurements

The balcony shall not be enclosed unless with the approved screen. For an illustration of the approved balcony screen, please



TYPE C3P

TYPE C3

TYPE C4AP

3-BEDROOM PREMIUM

89 sq m / (approx. 958 sq ft)

INCLUSIVE OF 7 SQ M BALCONY & 4 SQ M AC LEDGE

BLK 7 #01-12

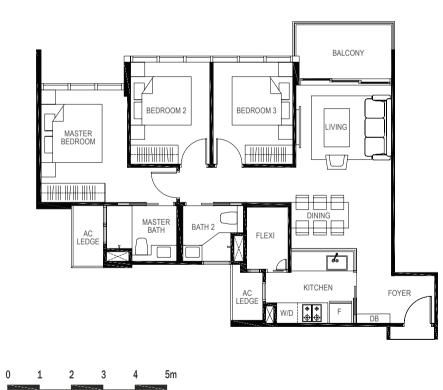
#01-09* (*) MIRROR IMAGE

89 sq m / (approx. 958 sq ft)								
INCLUSIVE	OF 7 SQ M I	BALCONY & 4 SQ M AC LEDGE						
BLK 7	#02-12	#02-09*						
	#03-12	#03-09*						
	#04-12	#04-09*						
	#05-12	#05-09*						
		(*) MIRROR IMAGE						

TYPE C4A

BLK 19



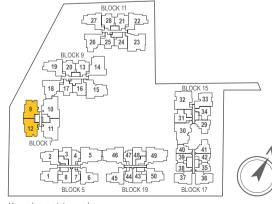


0 1 2 3 4 5n

LEGEND: F - Fridge DB - Distribution Board WC - Water Closet W/D - Washer cum Dryer AC - Aircon Ledge

All plans are subjected to amendments as may be approved by the relevant authorities. Floor areas are approximate measurements and are subjected to final survey.

The balcony shall not be enclosed unless with the approved screen. For an illustration of the approved balcony screen, please refer to 'Annexure 1' of this brochure.



Key plan not to scale.

LEGEND:

and are subjected to final survey. refer to 'Annexure 1' of this brochure.

3-BEDROOM

84 sq m / (approx. 904 sq ft) INCLUSIVE OF 6 SQ M BALCONY & 4 SQ M AC LEDGE BLK 5 #01-01* (*) MIRROR IMAGE

BLK 19 #01-50

84 sq m / (approx. 904 sq ft)INCLUSIVE OF 6 SQ M BALCONY & 4 SQ M AC LEDGE

#02-50	BLK 5	#02-01*
#03-50		#03-01*
#04-50		#04-01*
#05-50		#05-01*
		(*) MIRROR IMAGE

F - Fridge DB - Distribution Board WC - Water Closet W/D - Washer cum Dryer AC - Aircon Ledge

All plans are subjected to amendments as may be approved by the relevant authorities. Floor areas are approximate measurements

The balcony shall not be enclosed unless with the approved screen. For an illustration of the approved balcony screen, please

TYPE C4BP

85 sq m / (approx. 915 sq ft) INCLUSIVE OF 6 SQ M BALCONY & 4 SQ M AC LEDGE

BLK 5 #01-02



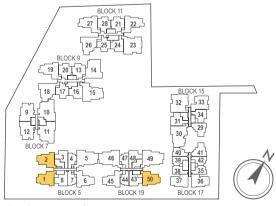
TYPE C4B

85 sq m / (approx. 915 sq ft)

INCLUSIVE OF 6 SQ M BALCONY & 4 SQ M AC LEDGE

BLK 5	#02-02
	#03-02
	#04-02
	#05-02





TYPE C5P

TYPE C5

TYPE C6P

3-BEDROOM

84 sq m / (approx. 904 sq ft)	
INCLUSIVE OF 6 SQ M BALCONY & 3 SQ M AC LEDGE	

- BLK 5 #01-06* (*) MIRROR IMAGE
- BLK 19 #01-45

84 sq m / 9	904 sq ft
INCLUSIVE	: OF 6 SQ M BALCONY & 3 SQ M AC LEDGE
BLK 5	#02-06* #03-06* #04-06* #05-06* (*) MIRROR IMAGE

BLK 19	#02-45
	#03-45
	#04-45
	#05-45

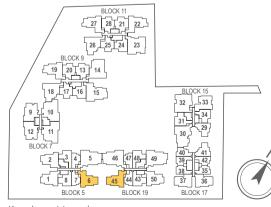


0 1 2 3 4 5m

LEGEND: F - Fridge DB - Distribution Board WC - Water Closet W/D - Washer cum Dryer AC - Aircon Ledge

All plans are subjected to amendments as may be approved by the relevant authorities. Floor areas are approximate measurements and are subjected to final survey.

The balcony shall not be enclosed unless with the approved screen. For an illustration of the approved balcony screen, please refer to 'Annexure 1' of this brochure.



Key plan not to scale.

0 1 2 3 4

LEGEND:

and are subjected to final survey. refer to 'Annexure 1' of this brochure.

TYPE C6

3-BEDROOM

82 sq m / (approx. 883 sq ft) INCLUSIVE OF 6 SQ M BALCONY & 3 SQ M AC LEDGE BLK 15 #01-33

82 sq m / (approx. 883 sq ft) INCLUSIVE OF 6 SQ M BALCONY & 3 SQ M AC LEDGE BLK 15 #02-33 #03-33 #04-33 #05-33

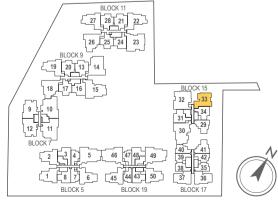




F - Fridge DB - Distribution Board WC - Water Closet W/D - Washer cum Dryer AC - Aircon Ledge

All plans are subjected to amendments as may be approved by the relevant authorities. Floor areas are approximate measurements

The balcony shall not be enclosed unless with the approved screen. For an illustration of the approved balcony screen, please



TYPE C7P

TYPE C7

TYPE D1A

3-BEDROOM

79 sq m /	(approx. 850) sq ft)
INCLUSIVE	E OF 4 SQ M	BALCONY & 4 SQ M AC LEDGE
BLK 17	#01-37	#01-36*

#01-37

(*) MIRROR IMAGE

79 sq m /	(approx. 850) sq ft)
INCLUSIVE	E OF 4 SQ M	BALCONY & 4 SQ M AC LEDGE
BLK 17	#02-37	#02-36*
	#03-37	#03-36*
	#04-37	#04-36*
	#05-37	#05-36*

(*) MIRROR IMAGE





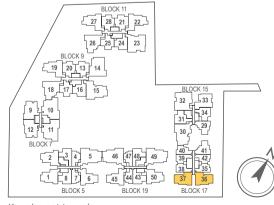


0 1 2 3 4 5m

LEGEND: F - Fridge DB - Distribution Board WC - Water Closet W/D - Washer cum Dryer AC - Aircon Ledge

All plans are subjected to amendments as may be approved by the relevant authorities. Floor areas are approximate measurements and are subjected to final survey.

The balcony shall not be enclosed unless with the approved screen. For an illustration of the approved balcony screen, please refer to 'Annexure 1' of this brochure.



Key plan not to scale.

LEGEND:

and are subjected to final survey. refer to 'Annexure 1' of this brochure.

4-BEDROOM

119 sq m / (approx. 1281 sq ft) INCLUSIVE OF 12 SQ M BALCONY & 6 SQ M AC LEDGE

- #03-49
- #04-49

TYPE D1B

BLK 19

120 sq m / (approx. 1291 sq ft)

#02-46*

#03-46*

#04-46*

(*) MIRROR IMAGE

TYPE D1C

120 sq m / (approx. 1291 sq ft)

INCLUSIVE OF 12 SQ M BALCONY & 6 SQ M AC LEDGE

INCLUSIVE OF 12 SQ M BALCONY & 6 SQ M AC LEDGE

BLK 5	#02-05
	#03-05
	#04-05
	#05-05





F - Fridge DB - Distribution Board WC - Water Closet W/D - Washer cum Dryer AC - Aircon Ledge

All plans are subjected to amendments as may be approved by the relevant authorities. Floor areas are approximate measurements

The balcony shall not be enclosed unless with the approved screen. For an illustration of the approved balcony screen, please



TYPE D1AM

4-BEDROOM + STUDY

169 sq m / (approx. 1819 sq ft) INCLUSIVE OF 17 SQ M BALCONY, 5 SQ M VOID, 7 SQ M AC LEDGE & 23 SQ M STRATA CARPARK

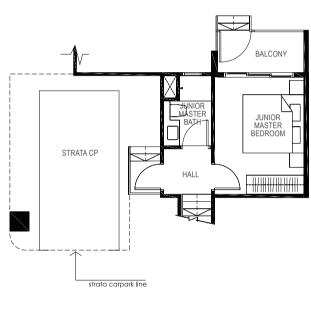
BLK 19 #01-49



4-BEDROOM + STUDY

170 sq m / (approx. 1830 sq ft) INCLUSIVE OF 16 SQ M BALCONY, 5 SQ M VOID, 6 SQ M AC LEDGE & 24 SQ M STRATA CARPARKCARPARK BLK 19 #01-46* (*) MIRROR IMAGE





LOWER MEZZANINE



UPPER MEZZANINE

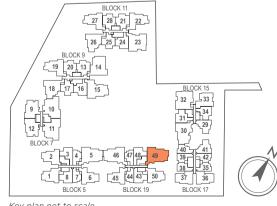
UPPER MEZZANINE



LEGEND: F - Fridge DB - Distribution Board WC - Water Closet W/D - Washer cum Dryer AC - Aircon Ledge

All plans are subjected to amendments as may be approved by the relevant authorities. Floor areas are approximate measurements and are subjected to final survey.

The balcony shall not be enclosed unless with the approved screen. For an illustration of the approved balcony screen, please refer to 'Annexure 1' of this brochure.



Key plan not to scale.

LEGEND: F - Fridge DB - Distribution Board WC - Water Closet W/D - Washer cum Dryer AC - Aircon Ledge

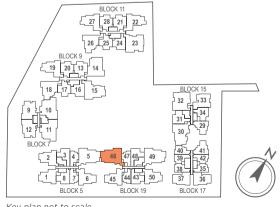
and are subjected to final survey. refer to 'Annexure 1' of this brochure.



All plans are subjected to amendments as may be approved by the relevant authorities. Floor areas are approximate measurements

The balcony shall not be enclosed unless with the approved screen. For an illustration of the approved balcony screen, please

LOWER MEZZANINE



TYPE D1CM

4-BEDROOM + STUDY

159 sq m / (approx. 1711 sq ft)

BALCONY

KITCHEN

DINING

w//n

INCLUSIVE OF 16 SQ M BALCONY, 5 SQ M VOID, 6 SQ M AC LEDGE & 19 SQ M STRATA CARPARK

BEDROOM 4

AC LEDGE

MASTER

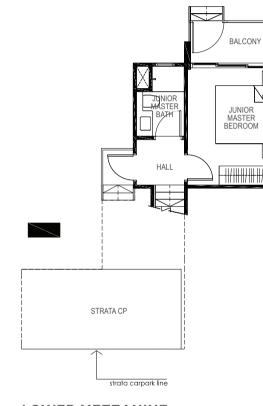
MASTER BATH

AC LEDGE

BEDROOM 3

AC LEDGE

BLK 5 #01-05



LOWER MEZZANINE



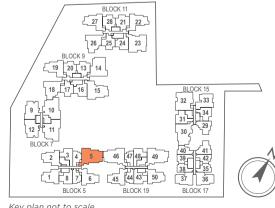
UPPER MEZZANINE

FOYER

LEGEND: F - Fridge DB - Distribution Board WC - Water Closet W/D - Washer cum Dryer AC - Aircon Ledge

All plans are subjected to amendments as may be approved by the relevant authorities. Floor areas are approximate measurements and are subjected to final survey.

The balcony shall not be enclosed unless with the approved screen. For an illustration of the approved balcony screen, please refer to 'Annexure 1' of this brochure.



Key plan not to scale.

TYPE D2

4-BEDROOM

BLK 15 #02-30



LEGEND:

and are subjected to final survey. refer to 'Annexure 1' of this brochure.

119 sq m / (approx. 1281 sq ft)

INCLUSIVE OF 11 SQ M BALCONY & 6 SQ M AC LEDGE

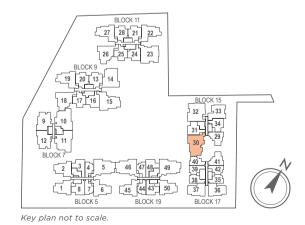
- #03-30
- #04-30





F - Fridge DB - Distribution Board WC - Water Closet W/D - Washer cum Dryer AC - Aircon Ledge

All plans are subjected to amendments as may be approved by the relevant authorities. Floor areas are approximate measurements



TYPE D2M

4-BEDROOM + STUDY

171 sq m / (approx. 1841 sq ft)

INCLUSIVE OF 15. SQ M BALCONY, 5 SQ M VOID, 6 SQ M AC LEDGE & 26 SQ M STRATA CARPARK

BLK 15 #01-30





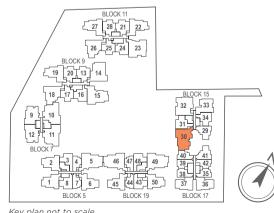
LOWER MEZZANINE



LEGEND: F - Fridge DB - Distribution Board WC - Water Closet W/D - Washer cum Dryer AC - Aircon Ledge

All plans are subjected to amendments as may be approved by the relevant authorities. Floor areas are approximate measurements and are subjected to final survey.

The balcony shall not be enclosed unless with the approved screen. For an illustration of the approved balcony screen, please refer to 'Annexure 1' of this brochure.



Key plan not to scale.

TYPE D3A

4-BEDROOM + STUDY

BLK 7



LEGEND:

and are subjected to final survey. refer to 'Annexure 1' of this brochure.

TYPE D3B

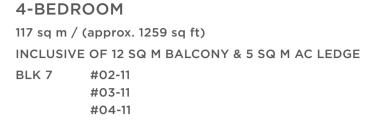
120 sq m / (approx. 1292 sq ft)

INCLUSIVE OF 12 SQ M BALCONY & 5 SQ M AC LEDGE

#02-10

#03-10

#04-10









F - Fridge DB - Distribution Board WC - Water Closet W/D - Washer cum Dryer AC - Aircon Ledge

All plans are subjected to amendments as may be approved by the relevant authorities. Floor areas are approximate measurements

The balcony shall not be enclosed unless with the approved screen. For an illustration of the approved balcony screen, please



TYPE D3AM

4-BEDROOM + STUDY

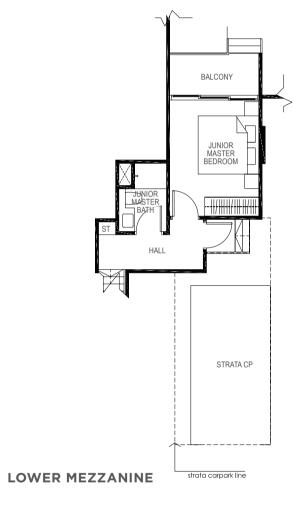
164 sq m / (approx. 1765 sq ft)

INCLUSIVE OF 17 SQ M BALCONY, 5 SQ M VOID, 6 SQ M AC LEDGE & 18 SQ M STRATA CARPARK

BLK 7 #01-10







BALCONY

0 1 2 3 4

and are subjected to final survey. refer to 'Annexure 1' of this brochure.

LEGEND:

LEGEND:

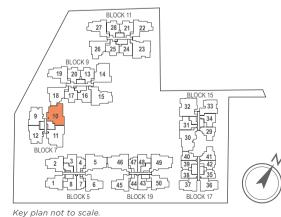
5n

0 1 2 3 4

F - Fridge DB - Distribution Board WC - Water Closet W/D - Washer cum Dryer AC - Aircon Ledge

All plans are subjected to amendments as may be approved by the relevant authorities. Floor areas are approximate measurements and are subjected to final survey.

The balcony shall not be enclosed unless with the approved screen. For an illustration of the approved balcony screen, please refer to 'Annexure 1' of this brochure.



4-BEDROOM

BLK 7 #01-11

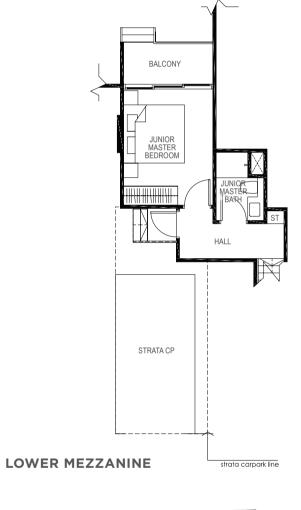
TYPE D3BM

162 sq m / (approx. 1744 sq ft)

INCLUSIVE OF 17 SQ M BALCONY, 5 SQ M VOID, 6 SQ M AC LEDGE & 18 SQ M STRATA CARPARK



UPPER MEZZANINE



BLOCK 19 BLOCK 17 BLOCK 5

F - Fridge DB - Distribution Board WC - Water Closet W/D - Washer cum Dryer AC - Aircon Ledge

All plans are subjected to amendments as may be approved by the relevant authorities. Floor areas are approximate measurements

The balcony shall not be enclosed unless with the approved screen. For an illustration of the approved balcony screen, please

TYPE D4

4-BEDROOM

121 sq m / (approx. 1302 sq ft) INCLUSIVE OF 12 SQ M BALCONY & 6 SQ M AC LEDGE

BLK 9 #02-15

#03-15

#04-15

#05-15



BLOCK BLOC

BLOCK 17



4-BEDROOM + STUDY

171 sq m / (approx. 1841 sq ft) INCLUSIVE OF 16 SQ M BALCONY, 6 SQ M VOID, 6 SQ M AC LEDGE & 22 SQ M STRATA CARPARK BLK 9 #01-15



0 1 2 3 4 5m

LEGEND: F - Fridge DB - Distribution Board WC - Water Closet W/D - Washer cum Dryer AC - Aircon Ledge

All plans are subjected to amendments as may be approved by the relevant authorities. Floor areas are approximate measurements and are subjected to final survey.

The balcony shall not be enclosed unless with the approved screen. For an illustration of the approved balcony screen, please refer to 'Annexure 1' of this brochure.

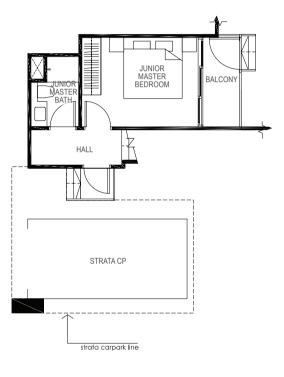
Key plan not to scale.

BLOCK 5

BLOCK 19

LEGEND:

and are subjected to final survey. refer to 'Annexure 1' of this brochure.



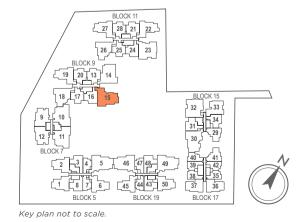


UPPER MEZZANINE



F - Fridge DB - Distribution Board WC - Water Closet W/D - Washer cum Dryer AC - Aircon Ledge

All plans are subjected to amendments as may be approved by the relevant authorities. Floor areas are approximate measurements



TYPE D5

4-BEDROOM

113 sq m / (approx. 1216 sq ft) INCLUSIVE OF 8 SQ M BALCONY & 5 SQ M AC LEDGE

BLK 9 #02-14

#03-14

#04-14

#05-14

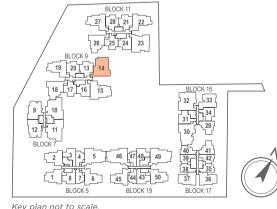


0 1 2 3 4 5m

LEGEND: F - Fridge DB - Distribution Board WC - Water Closet W/D - Washer cum Dryer AC - Aircon Ledge

All plans are subjected to amendments as may be approved by the relevant authorities. Floor areas are approximate measurements and are subjected to final survey.

The balcony shall not be enclosed unless with the approved screen. For an illustration of the approved balcony screen, please refer to 'Annexure 1' of this brochure.



Key plan not to scale.

BLK 9



LEGEND:

F - Fridge DB - Distribution Board WC - Water Closet W/D - Washer cum Dryer AC - Aircon Ledge

and are subjected to final survey. refer to 'Annexure 1' of this brochure.

TYPE D5M

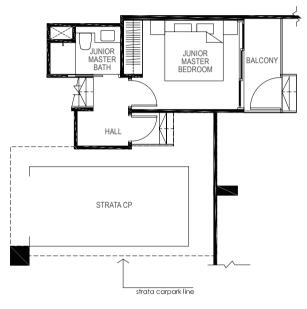
4-BEDROOM + STUDY

162 sq m / (approx. 1744 sq ft)

INCLUSIVE OF 12 SQ M BALCONY, 5 SQ M VOID, 6 SQ M AC LEDGE & 23 SQ M STRATA CARPARK

#01-14



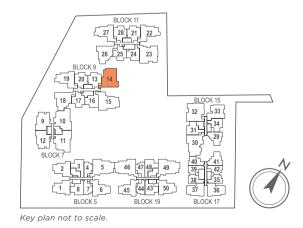




UPPER MEZZANINE



All plans are subjected to amendments as may be approved by the relevant authorities. Floor areas are approximate measurements



TYPE D6A

4-BEDROOM

118 sq m / (approx. 1270 sq ft)

INCLUSIVE OF 11 SQ M BALCONY & 5 SQ M AC LEDGE

BLK 15 #02-32

#03-32

#04-32

TYPE D6AM

4-BEDROOM

BLK 15 #01-32





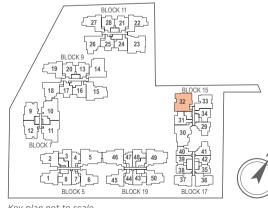
UPPER MEZZANINE

0 1 2 3 4 5n

LEGEND: F - Fridge DB - Distribution Board WC - Water Closet W/D - Washer cum Dryer AC - Aircon Ledge

All plans are subjected to amendments as may be approved by the relevant authorities. Floor areas are approximate measurements and are subjected to final survey.

The balcony shall not be enclosed unless with the approved screen. For an illustration of the approved balcony screen, please refer to 'Annexure 1' of this brochure.



Key plan not to scale.

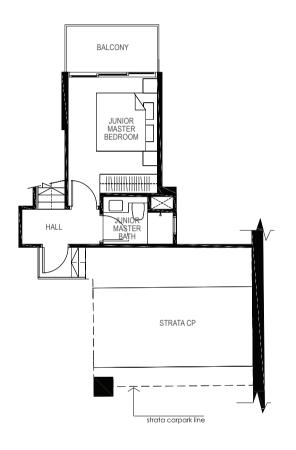
LEGEND:

F - Fridge DB - Distribution Board WC - Water Closet W/D - Washer cum Dryer AC - Aircon Ledge

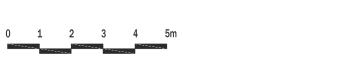
and are subjected to final survey. refer to 'Annexure 1' of this brochure.

164 sq m / (approx. 1733 sq ft)

INCLUSIVE OF 16 SQ M BALCONY, 6 SQ M VOID, 6 SQ M AC LEDGE & 22 SQ M STRATA CARPARK

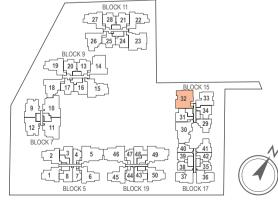


LOWER MEZZANINE



All plans are subjected to amendments as may be approved by the relevant authorities. Floor areas are approximate measurements

The balcony shall not be enclosed unless with the approved screen. For an illustration of the approved balcony screen, please



TYPE D6B

4-BEDROOM

122 sq m / (approx. 1313 sq ft)

INCLUSIVE OF 11 SQ M BALCONY & 7 SQ M AC LEDGE

BLK 11 #02-23

#03-23

#04-23

TYPE D6BM

4-BEDROOM

172 sq m / (approx. 1851 sq ft) INCLUSIVE OF 15 SQ M BALCONY, 5 SQ M VOID, 9 SQ M AC LEDGE & 22 SQ M STRATA CARPARK BLK 11 #01-23



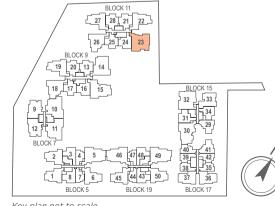


0 1 2 3 4 5m

LEGEND: F - Fridge DB - Distribution Board WC - Water Closet W/D - Washer cum Dryer AC - Aircon Ledge

All plans are subjected to amendments as may be approved by the relevant authorities. Floor areas are approximate measurements and are subjected to final survey.

The balcony shall not be enclosed unless with the approved screen. For an illustration of the approved balcony screen, please refer to 'Annexure 1' of this brochure.



Key plan not to scale.

LEGEND:

F - Fridge DB - Distribution Board WC - Water Closet W/D - Washer cum Dryer AC - Aircon Ledge

and are subjected to final survey. refer to 'Annexure 1' of this brochure.



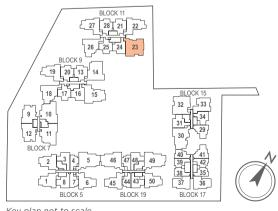


All plans are subjected to amendments as may be approved by the relevant authorities. Floor areas are approximate measurements

The balcony shall not be enclosed unless with the approved screen. For an illustration of the approved balcony screen, please



LOWER MEZZANINE



TYPE PH1

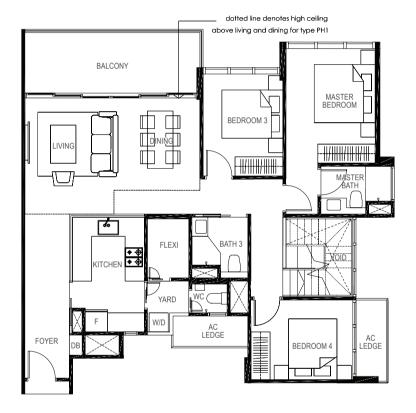
4-BEDROOM

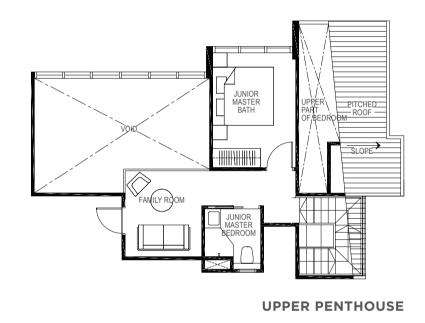
169 sq m / (approx. 1819 sq ft) INCLUSIVE OF 11 SQ M BALCONY, 5 SQ M AC LEDGE & 35 SQ M VOID BLK 15 #05-32

TYPE PH2

4-BEDROOM + STUDY

169 sq m / (approx. 1819 sq ft) INCLUSIVE OF 12 SQ M BALCONY, 6 SQ M AC LEDGE & 31 SQ M VOID BLK 15 #05-30





LOWER PENTHOUSE

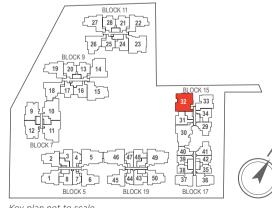
0 1 2 3 4 5n

LEGEND:

F - Fridge DB - Distribution Board WC - Water Closet W/D - Washer cum Dryer AC - Aircon Ledge

All plans are subjected to amendments as may be approved by the relevant authorities. Floor areas are approximate measurements and are subjected to final survey.

The balcony shall not be enclosed unless with the approved screen. For an illustration of the approved balcony screen, please refer to 'Annexure 1' of this brochure.



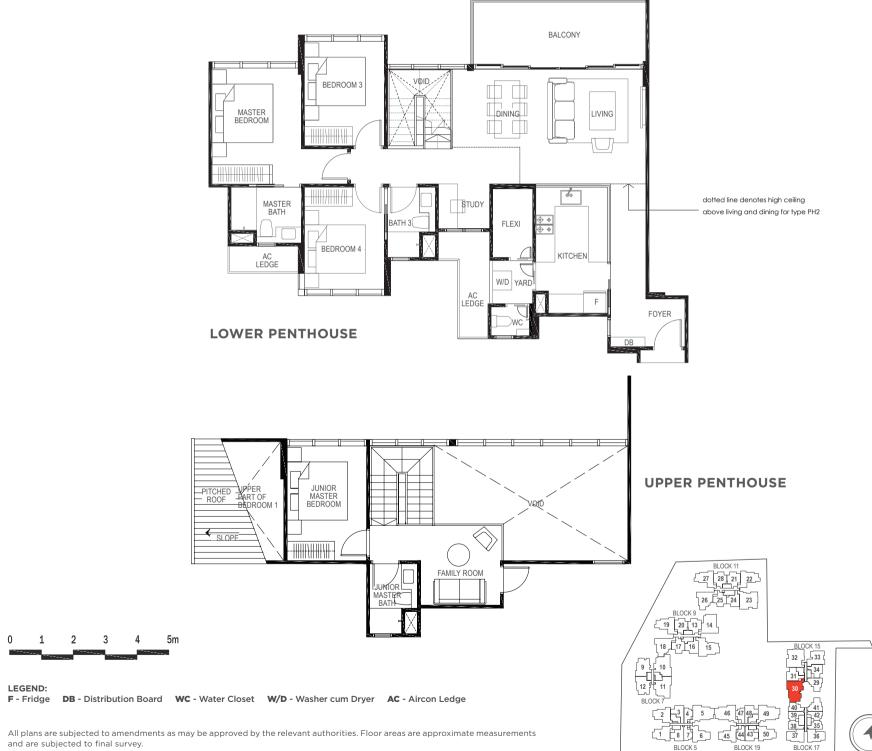
Key plan not to scale.

0 1 2 3 4

LEGEND:

and are subjected to final survey. refer to 'Annexure 1' of this brochure.





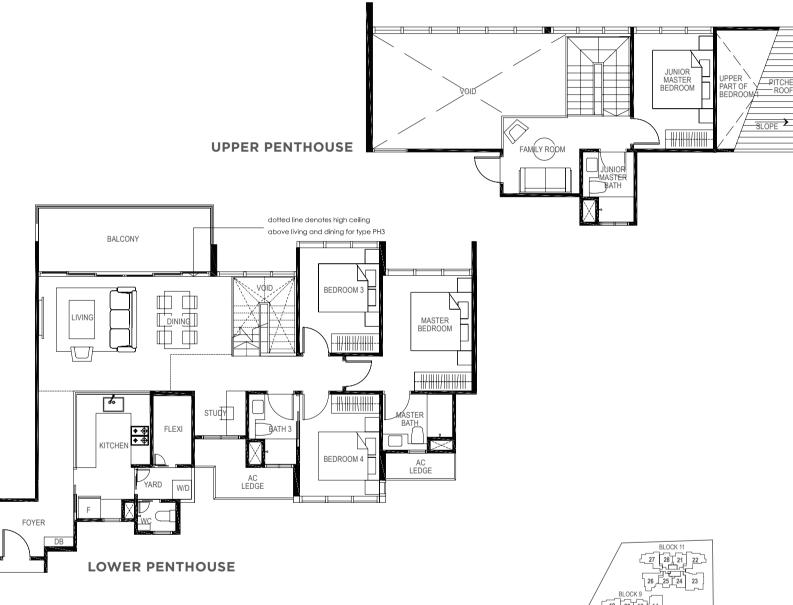
The balcony shall not be enclosed unless with the approved screen. For an illustration of the approved balcony screen, please

4-BEDROOM + STUDY

169 sq m / (approx. 1819 sq ft)

INCLUSIVE OF 12 SQ M BALCONY, 6 SQ M AC LEDGE & 31 SQ M VOID

BLK 19 #05-49



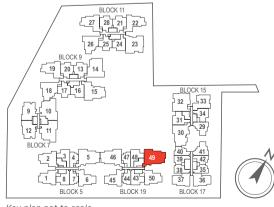
0 1 2 3 4 5m

LEGEND:

F - Fridge DB - Distribution Board WC - Water Closet W/D - Washer cum Dryer AC - Aircon Ledge

All plans are subjected to amendments as may be approved by the relevant authorities. Floor areas are approximate measurements and are subjected to final survey.

The balcony shall not be enclosed unless with the approved screen. For an illustration of the approved balcony screen, please refer to 'Annexure 1' of this brochure.



Key plan not to scale.

TYPE PH4

BLK 19 #05-46



FOYER

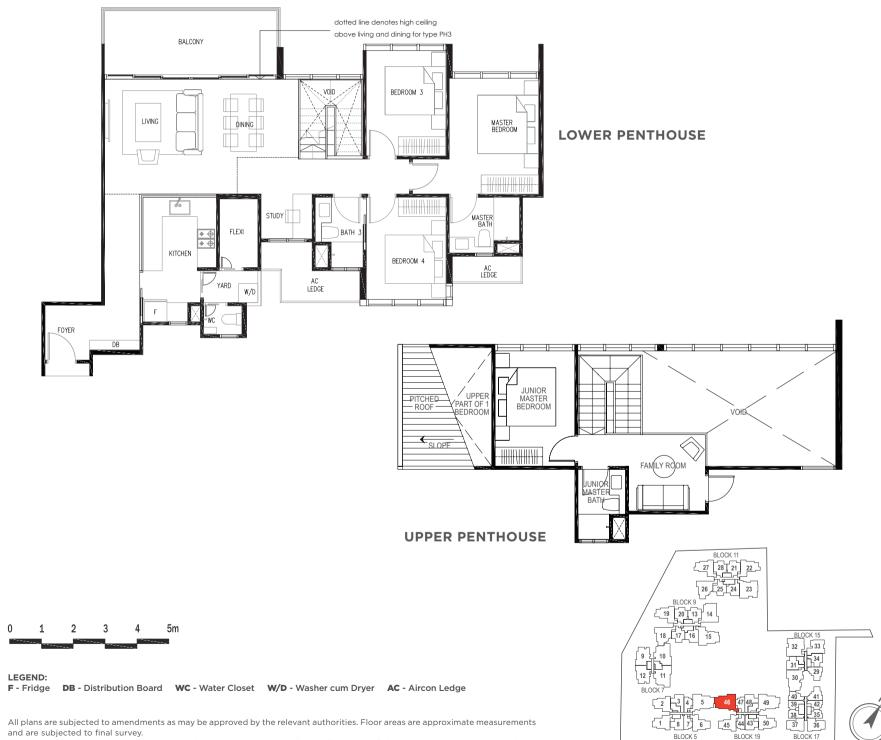
LEGEND:

and are subjected to final survey. refer to 'Annexure 1' of this brochure.

4-BEDROOM + STUDY

173 sq m / (approx. 1862 sq ft)

INCLUSIVE OF 12 SQ M BALCONY, 6 SQ M AC LEDGE & 34 SQ M VOID



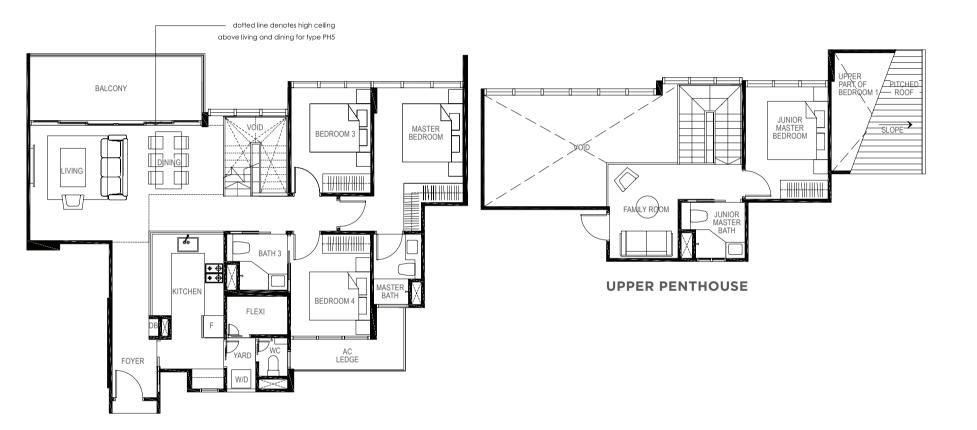
The balcony shall not be enclosed unless with the approved screen. For an illustration of the approved balcony screen, please

TYPE PH5

4-BEDROOM

168 sq m / (approx. 1808 sq ft) INCLUSIVE OF 12 SQ M BALCONY, 5 SQ M AC LEDGE & 33 SQ M VOID

BLK 7 #05-11



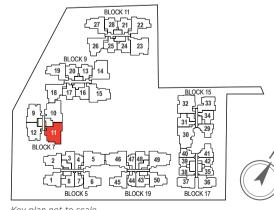
LOWER PENTHOUSE

0 1 2 3 4 5n

LEGEND: F - Fridge DB - Distribution Board WC - Water Closet W/D - Washer cum Dryer AC - Aircon Ledge

All plans are subjected to amendments as may be approved by the relevant authorities. Floor areas are approximate measurements and are subjected to final survey.

The balcony shall not be enclosed unless with the approved screen. For an illustration of the approved balcony screen, please refer to 'Annexure 1' of this brochure.

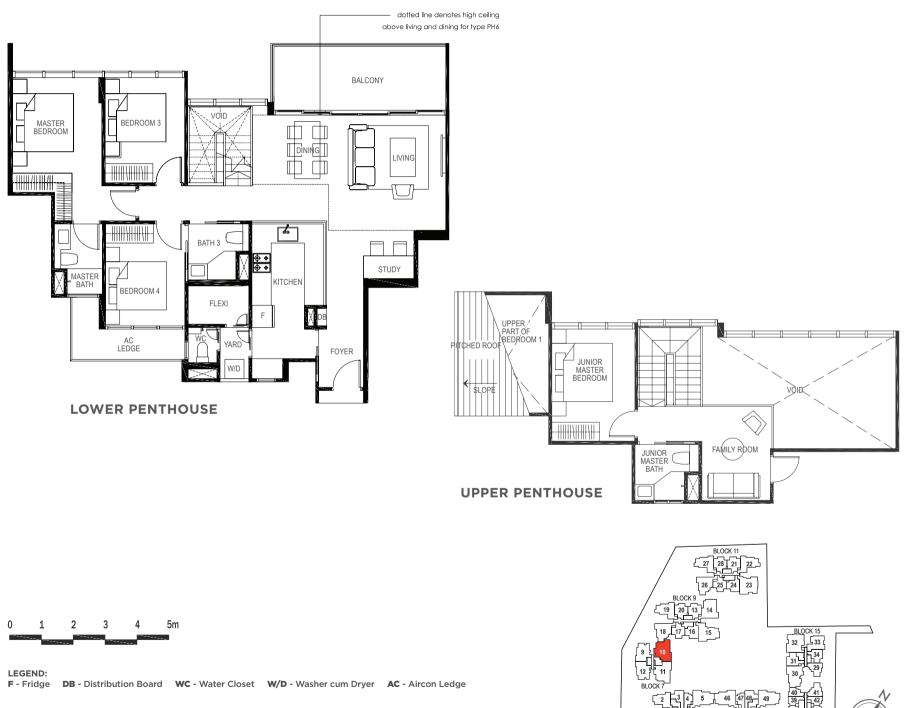


Key plan not to scale.

TYPE PH6

4-BEDROOM + STUDY

BLK 7 #05-10



LEGEND:

All plans are subjected to amendments as may be approved by the relevant authorities. Floor areas are approximate measurements and are subjected to final survey. The balcony shall not be enclosed unless with the approved screen. For an illustration of the approved balcony screen, please refer to 'Annexure 1' of this brochure.

172 sq m / (approx. 1851 sq ft)

INCLUSIVE OF 12 SQ M BALCONY, 5 SQ M AC LEDGE & 33 SQ M VOID

Key plan not to scale.

BLOCK 5

BLOCK 19

BLOCK 17

TYPE PH7

4-BEDROOM

183 sq m / (approx. 1970 sq ft) INCLUSIVE OF 12 SQ M BALCONY, 6 SQ M AC LEDGE & 41 SQ M VOID BLK 11 #05-23



IPPER JUNIOF BEDROON MASTER ROOF $\langle \rangle$ FAMILY ROOM

UPPER PENTHOUSE

SPECIFICATIONS

1. FOUNDATION

2. SUPERSTRUCTURE

Reinforced concrete and/or Pre-cast reinforced concrete and/or structural steel.

3. WALLS

4. ROOF

system

5. CEILING

a. Apartment

i Kitchen, Bathroom, Corridor, Balcony, AC Ledge

LOWER PENTHOUSE

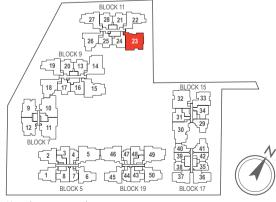


I EGEND

F - Fridge DB - Distribution Board WC - Water Closet W/D - Washer cum Dryer AC - Aircon Ledge

All plans are subjected to amendments as may be approved by the relevant authorities. Floor areas are approximate measurements and are subjected to final survey.

The balcony shall not be enclosed unless with the approved screen. For an illustration of the approved balcony screen, please refer to 'Annexure 1' of this brochure.



Key plan not to scale.

Reinforced concrete bored piles and/ or reinforced concrete footings and/or raft foundation and/or driven piles.

a. External Wall: Reinforced concrete and/or light weight concrete panel and/or pre-cast reinforced concrete wall and/or curtain wall system.

b. Internal Wall: Reinforced concrete wall and/or light weight concrete panel and/or pre-cast reinforced concrete wall and/or concrete blocks and/or drywall partition.

Reinforced concrete roof and/or metal roof with insulation and waterproofing

Concrete slab and/or ceiling board and/or ceiling WC, Utility, Yard, Unit box-up and/or cement sand plaster and/or skim coat with paint finish to designated area (where applicable)

Foyer

1st Storey: Room clearance not lower than 2700 mm; Typical Storey: Room clearance not lower than 2400 mm.

Penthouse: Room clearance not lower than 2700 mm.

1st Storey: Bulkhead ceiling not lower than 2700 mm; Typical Storey: Bulkhead ceiling not lower than 2400 mm;

Penthouse: Bulkhead ceiling not lower than 2400 mm.

Living/Dining

1st Storey: Room clearance not lower than 4650 mm: Typical Storey: Room clearance not lower than 2900 mm.

Penthouse: Room clearance not lower than 6200 mm.

1st Storey: Bulkhead ceiling not lower than 2700 mm; Typical Storey: Bulkhead ceiling not lower than 2400 mm;

Penthouse: Bulkhead ceiling not lower than 2400 mm.

Bedroom:

1st Storey: Room clearance not lower than 4650 mm; Typical Storey: Room clearance not lower than 2900 mm.

Penthouse: Room clearance not lower than 2900 mm. Bedroom under the sloping roof not lower than 2900mm - 6200mm.

1st Storey: Bulkhead ceiling not lower than 2700 mm; Typical Storey: Bulkhead ceiling not lower than 2400 mm.

Penthouse: Bulkhead ceiling not lower than 2400 mm.

Family / study: 1st Storey: Room clearance not lower than 4650 mm; Typical Storey: Room clearance not lower than 2900 mm Penthouse: Room clearance not lower than 2900

mm

1st Storey: Bulkhead ceiling not lower than 2700 mm: Typical Storey: Bulkhead ceiling not lower than 2400 mm.

Penthouse: Bulkhead ceiling not lower than 2400 mm.

Kitchen: 1st Storey: Ceiling not lower than 2700 mm Typical Storey: Ceiling not lower than 2400 mm

<u>Yard / Utility:</u> 1st Storey: Ceiling not lower than 4650 mm Typical Storey: Ceiling not lower than 2900 mm

Bathrooms, powder rooms, WCs and other toilets: Ceiling not lower than 2400 mm Bulkhead ceiling not lower than 2200mm

Unit Corridors: 1st Storey: Ceiling not lower than 2700mm Typical Storey: Ceiling not lower than 2400mm

Balcony / A/C ledge: 1st Storey: Ceiling not lower than 4650 mm Typical Storey: Ceiling not lower than 2900 mm

Skim coat and/or cement sand plaster with paint finish and/or bulkhead to designated areas (where applicable)

b. Common Area

ii Other parts of

the apartment:

i Lift lobbies at Basement, 1 st storey and typical lobbies	Moisture resistant fibrous plaster board and/or calcium silicate board with paint and/or cement sand plaster with paint finish
	<u>Level 1 Lift Lobby:</u> Ceiling not lower than 4300 mm
	<u>Typical Lift Lobby:</u> Ceiling not lower than 2550 mm
ii Generally	Skim coat and/or cement sand plaster with paint finish and/or bulkhead to designated areas
6. FINISHES	

Living, Dining, Bedroom, Skim coat and/or cement sand

Family Room, Utility, Yard, plaster with paint finish

- a. Wall
- i. Unit

Study, HS: Kitchen, Bathroom, WC:

Tiles and/or skim coat and/or cement sand plaster with paint finish

ii. Common Area	Lift lobbies:	Tiles and/or skim coat and/or cement sand plaster with paint finish	v 1 toilet paper holder vi 1 mirror		Grohe -	21) Courtyar 22) Green W 23) Garden V	/all							c. War d. Bat	drobe hroom Va	anity	Quality w					
	Basement Carpark:	Skim coat and/ or cement sand plaster with paint finish	c. WC (where applicable) i 1 shower set		Brands -									a. Dat		anney.	counterto		, when que			
b. Floor		L	ii 1 bib tap iii 1 basin tap		-	17. ADDITI	ONAL IT	EMS						e. Hot	Water Su	pply	Hot water bathroom			ovided to	all	
i. Unit	Living, Dining, Kitchen,	Tiles	iv 1 pedestal water closet		Johnson Suisse							<u>Brands</u>										
	Bathrooms, Balcony, Family Room , WC, Utility, Yard, Study		v 1 toilet paper holder		Grohe	a. Kitchen Cabi	nets	Kitchen Sink Mixer	n cabin	ets with quartz co	untertop	Franke Grohe		f. Secu	irity Syste	em	Intercom Access Co common	ontrol Sy		esignate	d	
	Bedroom	Engineered Timber Flooring	10. ELECTRICAL INSTAL	LATION		b. Kitchen App	liancos	Telesco	pic bo	ad		Electro					Automati	c car barı		-		
	AC Ledge	Cement sand screed		he Unit shall generally be con false) ceiling, within DB and at		b. Richen App	liances	Built-in	Induct	ion hob (Type A & bb (Type C, D & Pl		Electro Electro	ux				provided Closed cir	cuit telev	ision syst	em (CCT	√)	
ii. Common Area	Lift lobbies	Tiles		nduits, trays or trunking.				Built-in	Microv				Electrolux		g. Air-Conditioning			at designated common areas Wall mounted fan coil units (FCU) to				Daikin
	Storey Shelter	Cement sand screed	b. Refer to Electrical Scheo	dule for details.					oven (Type C, D & PH)		Electro Electro		8			Living/ Dining, Bedrooms					
7. WINDOWS	Basement Carpark:	Floor hardener and epoxy paint	11. TV / CABLE SERVICE	11. TV / CABLE SERVICES / FM / TELEPHONE POINTS			Washer cum Dryer				Electrolux											
			Refer to Electrical Schedule	e for details.		EI	ECTRIC/		EDIII	F												
	and/or frosted and/or spandre	ninium framed window with clear el glass (where applicable) and/or	12. LIGHTNING PROTEC	TION						E For For				t				ue			or	
8. DOORS				em shall be provided in acco	ordance with current		be	g Point	itched Outlet	itched Outlet r cum D itched Outlet	Isolator	Heater nt	oint	one Poi	oint	oint	tion ic Point	ave Ovi	int	rcom	Detect	
a. Main Entranc	Ce Approved fire-ra digital lockset	ated timber door complete with	edition of Singapore Stand	laru 55555. 2010.			Unit Ty	Lightir	13A Sw Socket	13A Sw Socket Washe Vashe 13A Sw Socket Fridge	Aircon	Water TV Poi	Data P	Teleph	Cooke Hood F	Cooker Hob Po	Hob P Electr	Microw Point	Bell Po	Av Inte Unit	Smoke	
b. Living/Dinin	a / Balcony Aluminium frame	ed sliding and/or swing glass door	a. External Wall	Spray textured coating and	d/ or emulsion paint		P / A1	8	11	1 1	1	2 2 2 2	2	2	1	0	1 0 1 0	1	1	1	1	
0,	and/or fixed gla and/or frosted g	ss panel with clear and/or tinted ass		and/ or other approved ex		A3	3P / A3	8	11	1 1	1	2 2	2	2	1	0	1 0	1	1	1	1	
			b. Internal Wall	Emulsion paint			4P / A4 P / B1	-	14	1 1	·	2 2 2 3	2 3	3		0	1 0 1 0	1	1	1	1	
c. Bedroom, Ba	athroom Hollow core time						2P / B2		14			2 3	3	3		0	1 0	1	1	1	1	
d Kitchen		liding door with fixed glass panel oor and/or sliding glass door	14. WATERPROOFING				3P / B3 1P / B4		14 14			2 3 2 3	3	3		0	1 O 1 O	1	1	1	1	
o Driveto Doof		ed sliding and/or swing glass door		ided to floor slabs of Bathroom			5P / B5		14			2 3	3	3		0	1 0	1	1	1	1	
e. Private Roof	and/or fixed gla	ss panel with clear and/or tinted	Swimming Pool Balancing	te Flat Roof, Planter, Swimming Tank, Landscape Deck, Basem			SP / B6 7P / B7		15 15		2	2 3 2 3	3	3		0	1 0 1 0	1	1	1	1	
	and/or frosted g	ass	applicable)			BE	3P / B8	9	14	1 1	2	2 3	3	3	1	0	1 0	1	1	1	1	
f. WC, Utility, Y	/ard PVC slide and sw	ring door	15. DRIVEWAY AND CAF	R PARK			P / C1		20		-	2 4 2 4	4	4	1	1	0 1 0 1	0	1	1	1	
a Storov Shalt	er Approved blast-	proof metal door	a. Surface driveway/	Concrete/stone pavers	and/or tile and/or		2P / C2 3P / C3		20 20			2 4 2 4	4	5	1		0 1	0	1	1	1	
g. Storey Shelte			Drop Off and Ramp	tarmac and/or concrete			1P / C4		20			2 4	4	4	1		0 1	0	1	1	1	
h. Household S	helter Approved blast-	proof metal door		and/ or grass-cell pavers		C5	5P / C5	16	20	1 1	2	2 4	4	4	1	1	0 1	0	1	1	1	
Good quality lock	sets and ironmongery to be p	provided to all doors		at designated areas (whe	ere applicable)		SP / C6		20			2 4	4	4			0 1	0	1	1	1	
			b. Basement Car park	Reinforced concrete slab	with floor hardener		7P / C7		20		2 3	2 4 4 5	4	4	1	1	0 1	0	1	1	1	
9. SANITARY	FITTINGS						AM BM		26 26			4 5 4 5	6	5	1		0 1	0	2	1	1	
a. Master Bathroor	n	Brands					CM		26			4 5	6	5	1		0 1	0	2	1	1	
	ubicle with 1 shower mixer set wi		16. RECREATIONAL FAC	ILITIES		D2	2M	27	26	1 1	3	4 5	6	5	1	1	0 1	0	2	1	1	
ii 1 wash bas	in	Roca					3AM		26	1 1	3	4 5	6	5	1	1	0 1	0	2	1	1	
iii 1 mixer iv 1 wall hung	water closet	Grohe Laufen	 Arrival Canopy Grand Arrival Plaza 	11) 50m Lap Po 12) Water Wall			3BM		25			4 5	5	5	1		0 1	0	2	1	1	
v 1 toilet pap		Grohe	3) Meeting Pods	13) Multi-purpo			4M		26			4 5	6	5			0 1	0	2	1	1	
vi 1 mirror		0.0.0	4) Open Lawn	14) Pavilion			5M 5AM		26			4 5	6	5			0 1	0	2	1	1	
			5) Grand Staircase	15) Kid's Playgr			5AM 5BM		25 25		3	4 5 4 5	5	5	1	1	0 1	0	2	1	1	
b. Common Bathro	oom ubicle with 1 shower mixer set	<u>Brands</u> Grohe	6) Clubhouse7) Pool Deck	16) Outdoor Fit 17) Pocket Gard			A		25		3	4 5 3 5	5	5	1		0 1	0	1	1	1	
ii 1 wash bas		Roca	8) BBQ Pavilion	18) Scented Gar		DI			23	1 1	3	3 5	5	5	1		0 1	0	1	1	1	
iii 1 mixer		Grohe	9) Kid's Pool	19) Reflexology		D1			23	1 1	-	3 5	5	5			0 1	0	1	1	1	
iv 1 wall hung	y water closet	Laufen	10) Spa Pool	20) Butterfly Ga	arden	D2			23	1 1	3	3 5	5	5	1	1	0 1	0	1	1	1	
										· · · · · ·					i							

D3A	21	23	1	1	3	3	5	5	5	1	1	0	1	0	1	1	1
D3B	21	23	1	1	3	3	5	5	5	1	1	0	1	0	1	1	1
D4	21	23	1	1	3	3	5	5	5	1	1	0	1	0	1	1	1
D5M	18	23	1	1	3	3	5	5	5	1	1	0	1	0	1	1	1
D6A	21	23	1	1	3	3	5	5	5	1	1	0	1	0	1	1	1
D6B	21	23	1	1	3	3	5	5	5	1	1	0	1	0	1	1	1
PH1	26	26	1	1	3	4	6	6	6	1	1	0	1	0	1	1	1
PH2	27	28	1	1	3	4	6	6	6	1	1	0	1	0	1	1	1
PH3	27	26	1	1	3	4	6	6	6	1	1	0	1	0	1	1	1
PH4	27	26	1	1	3	4	6	6	6	1	1	0	1	0	1	1	1
PH5	26	25	1	1	3	4	6	6	6	1	1	0	1	0	1	1	1
PH6	27	26	1	1	3	4	6	6	6	1	1	0	1	0	1	1	1
PH7	27	25	1	1	3	4	6	6	6	1	1	0	1	0	1	1	1

NOTE :

1) All isolators for CU are subjected to A/C equipment configuration

Notes to Specifications

A. Air-conditioning system

To ensure good working condition of the air-conditioning system, the system has to be maintained and cleaned on a regular basis by the Purchaser. This includes the cleaning of filters, clearing of condensate pipes and charging of gas. The Purchaser is advised to engage his own contractor to service the air-conditioning system regularly.

B. Television and/or Internet Access

The Purchaser is liable to pay annual fee, subscription fee and such other fees to the television and/or internet service providers or any other relevant party or any relevant authorities. The Vendor is not responsible to make arrangements with any of the said parties for the service connection for their respective channels and/or internet access.

C. Materials, Fittings, Equipment, Finishes, Installations and Appliances

Subject to clause 14.3, the brand, colour and model as specified for all materials, fittings, equipment, finishes, installations and appliances to be supplied shall be provided subject to the Architect's selection and market availability.

D. Layout/Location of Fan Coil Units, Electrical Points, Television Points, Telecommunication Points, Audio Intercom System, Door Swing Positions and Plaster Ceiling Boards

Layout/Location of fan coil units, electrical points, television points, telecommunication points, audio intercom system, door swing positions and plaster ceiling boards are subject to the Architect's final decision and design.

E. Warranties

Where warranties are given by the manufacturers and/or contractors and/or suppliers of any of the equipment and/or appliances installed by the Vendor at the Unit, the Vendor shall assign to the Purchaser such warranties at the time when possession of the Unit is delivered to the Purchaser. Notwithstanding this assignment, the Vendor shall remain fully responsible for the performance of its obligations under clause 9 and clause 17.

F. False Ceiling

The false ceiling space provision allows for the optimal function and installation of M&E services. Access panels are allocated for ease of maintenance access to concealed M&E equipment for regular cleaning purposes. Where removal of equipment is needed, ceiling works will be required. Location of false ceiling is subject to the Architect's sole discretion and final design.

G. Glass

Glass is manufactured material that is not 100% pure. Invisible nickel sulphide impurities may cause spontaneous glass breakage, which may occur in all glass by all

manufacturers. The Purchaser is recommended to take up home insurance covering glass breakage to cover this possible event. Notwithstanding this note, the Vendor shall remain fully responsible for the performance of its obligations under clause 9 and clause 17.

H. Engineered Timber Flooring

Engineered Timber flooring is manufactured material which contains tonality differences to match natural wood finish. Thus, it is not possible to achieve total consistency of colour and grain in its selection and installation. Engineered timber floors are installed in modular planks and are subject to thermal expansion and contraction beyond the control of the builder and the vendor. Notwithstanding this note, the Vendor shall remain fully responsible for the performance of its obligations under clause 9 and clause 17.

I. Mechanical Ventilation System

Mechanical ventilation fans and ducting are provided to toilets which are not naturally ventilated.

To ensure good working condition of the mechanical ventilation system, the mechanical ventilation system for the exhaust system within internal toilets (where applicable) is to be maintained by the Purchaser on a regular basis.

J. Prefabricated Toilets

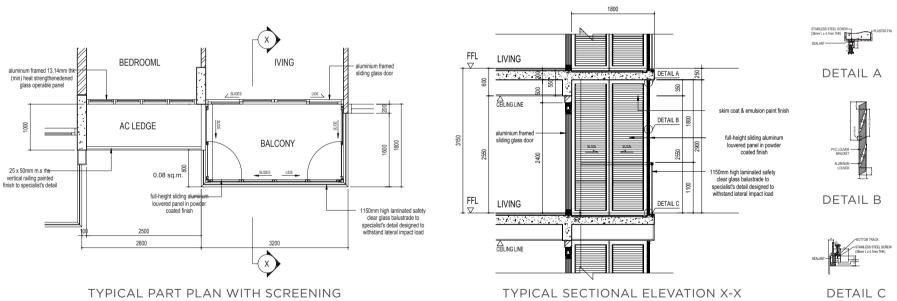
Certain bathroom and W.C. may be prefabricated construction and all penetrations are sealed at manufacturer's factory prior to installation on site. Any subsequent penetrations are not recommended as they will compromise the waterproofing warranty.

K. Wall

All wall finishes shall be terminated at false ceiling level. There will be no tiles/stone works behind kitchen cabinets/longbath/vanity cabinet/mirror.

L. Cable Services

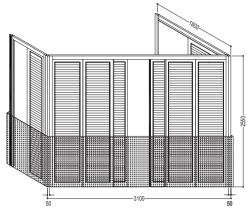
The Vendor shall endeavor to procure a service provider for cable television and/ or internet services (the "Cable Services") to provide the necessary cabling or connection from its network to the Unit/Building and/or the Housing Project (or any part or parts thereof), so as to enable the Unit/Building and/or the Housing Project to receive the Cable Services. In the event, despite reasonable efforts being made by the Vendor, the Vendor is unable to procure any service provider to provide the said cabling or connection, thereby resulting in there being no Cable Services available in the Unit/Building and/or the Housing Project, the Vendor shall not be liable to the Purchaser for any compensation or for any damages, costs, fees, expenses or losses whatsoever, or howsoever incurred, by virtue of the Purchaser being unable to obtain the Cable Services in the Unit/Building and/or the Housing Project.



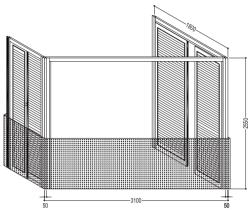
Note:

- is fully closed).

ANNEXURE I



ELEVATION VIEW (SLIDING POSITION)



ELEVATION VIEW (OPEN POSITION)

1. The proposed balcony screens allow for natural ventilation within the balcony at all times (including the times when the screen

2. The installation and cost of the screen shall be borne by the Purchaser. Actual profile of screen subjected to manufacturer's detail